

# Meet the Team



#### Department of State

ORGANIZATIONAL CHART

#### **DIVISION LEADERSHIP**

Jeffrey W. Bullock
SECRETARY OF STATE

Kristopher Knight

CHIEF DEPUTY SECRETARY OF STATE DIRECTOR, DIVISION OF CORPORATIONS

BOARD OF PARDONS

Diane Crockett Director

DELAWARE PUBLIC ARCHIVES

Stephen Marz Director

DELAWARE VETERANS HOME

Sandy Amaker Administrator

> DIVISION OF THE ARTS

> Jessica Ball Director

DIVISION OF CORPORATIONS

April Wright Administrator DIVISION OF HISTORICAL & CULTURAL AFFAIRS

Suzanne Savery Director

DIVISION OF HUMAN & CIVIL RIGHTS

Romona Fullman Director

> DIVISION OF LIBRARIES

Dr. Annie Norman State Librarian

DIVISION OF PROFESSIONAL REGULATION

Shauna Slaughter Director

DIVISION OF THE PUBLIC ADVOCATE

Ruth Ann Price Acting Public Advocate DIVISION OF SMALL BUSINESS

Regina Mitchell Director

EXPORT DELAWARE

Beth Pomper Director

GOVERNMENT INFORMATION CENTER

> Dana Rohrbough Director

> > MERB/ PERB

Debbie Murray-Sheppard Executive Director

OFFICE OF ALCOHOLIC BEVERAGE CONTROL

Jacqueline Mette Commissioner OFFICE OF THE STATE BANK COMMISSIONER

> Robert Glen Commissioner

OFFICE OF VETERANS SERVICES

> Miranda Mal Acting Director

PUBLIC INTEGRITY COMMISSION

Deborah Moreau Legal Counsel

PUBLIC SERVICE COMMISSION

Matt Hartigan Executive Director

VOLUNTARY DISCLOSURE AGREEMENT

> Kim Micha Administrator

## Revenue Highlights

#### **Total Revenue to General Fund**

\$2.20 billion Up ~95 million over FY22

#### Corporations

\$2.06 billion

#### **Bank Commissioner**

\$105.8 million

**VDA** 

\$34.2 million

### Percentage of Revenue

2009

DOS GF Revenue = \$1,212,000

General Fund Budget = \$3,347,900

% of GF Budget Funded by DOS = 36%

2024

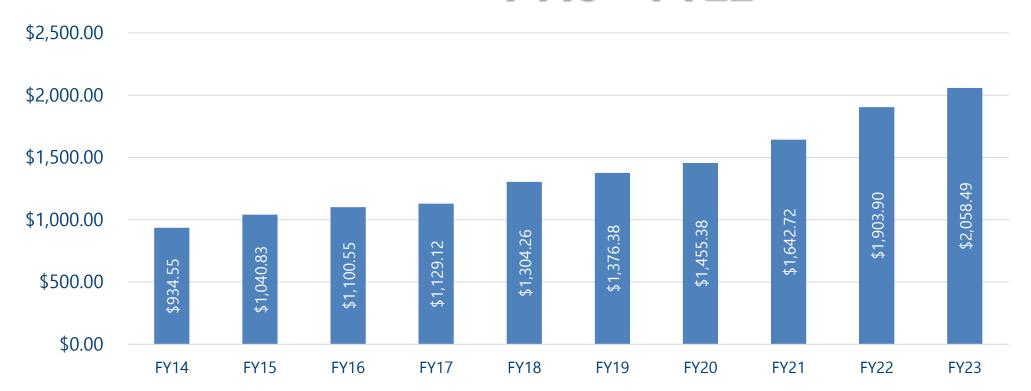
DOS GF Revenue = \$2,481,200

General Fund Budget = \$5,606,700

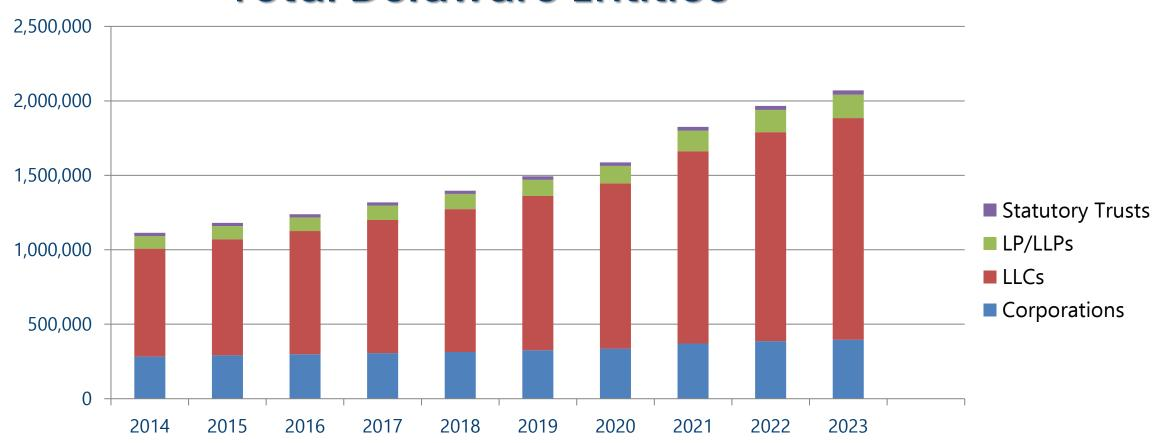
% of GF Budget Funded by DOS = 44%



#### Total General Fund Revenue FY13 – FY22



#### **Total Delaware Entities**



## Corporations Highlights



### **Corporations Highlights**

- Current State of the Franchise
- Recent changes to Legislative proposal process
- Corporate Transparency Act
- Vacancy rate
  - o FY22 28%
  - o FY23 15%
  - o Currently 6%
- Continue as Corporate Capital of the World



### Small Business

**EDGE Grants** 

Encouraging Development Growth & Expansion

Graduated Lab space

Site readiness

**SSBCI** 

State Small Business Credit Initiative


**Sports Tourism Capital Grants** 

**Export Delaware** 



## Library Updates **Library Standards** North Wilmington & Rehoboth opening in FY25 Increases in square footage (from 674,134 to 727,099) **Dolly Parton Imagination Library** Program expected to have 38,712 registrations in FY25 Increase of over 5,000 from FY24 Working with Office of Early Childhood Education Adding 950 childcare centers to program

# Delaware Division of Libraries



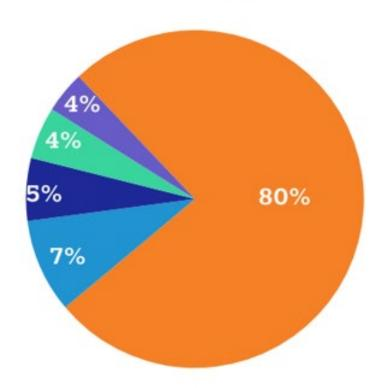




The Division granted \$4,920,650 in FY24

- Grew opportunities for life-long learning
- Increase visibility and awareness of arts
- Broadened support for individual artists
  - Increased fellowships & amount
  - Artist opportunity increase
  - Launch artist career development project

#### **FY24 Grant Distribution** by Grant Type



\$3,969,700 **Grants for Arts Organizations Grants for Project Support** \$328,500 **Special Grants** 

\$235,300 **Grants for Schools** \$218,200 \$169,000 **Grants for Artists** 



## FY25 Budget Request

	GF	ASF
Annualizing Positions	\$162,757	
New Positions		\$919,804
Authority Increase		\$1,425,000
Salary Increase		\$33,063
Division of Libraries	\$150,000	\$565,000
Discretionary 1%	\$230,900	
Totals	\$543,657	\$2,942,867



## Thank You

sos.delaware.gov